DEVELOPING A COMMUNITY WIDE MODEL FOR TYPE 2 DIABETICS IN RURAL AREAS

OCEANA HEALTH BOUND COALITION - DIABETES TASK FORCE

PRESENTED BY: CATALINA BURILLO & NAOMI HYSO SEPTEMBER 12TH, 2018 2018 MIDWEST STREAM FORUM FOR AGRICULTURAL WORKER HEALTH HARRAH'S NEW ORLEANS HOTEL, NEW ORLEANS, LOUISIANA









ICEBREAKER

What's In Your Drink? Kahoot!

- 1) Using your cell phone, go to: kahoot.it
- 2) Enter game pin
- 3) Enter name (individual or team)



Farmworker Health

 According to (Connor et al. 2010), a quarter of all farmworker medical encounters at health centers were for the treatment of chronic diseases.

- Documented prevalence rates indicate a combined type 1 and 2 diabetes prevalence rate of 7.8% among MSAWs (Boggess and Ochoa- Bogue 2014).
- The primary drivers for cardiovascular disease in the MSAW population include type 2 diabetes, cigarette smoking, obesity, and high cholesterol (Hunt et al. 2003; Kanna et al. 2008; Carroll et al. 2005).

Michigan Agriculture

Food and agriculture sector is the state's second largest industry.

Over 101 billion impact on state's economy.

Michigan is the second most agriculturally diverse state in the nation.

#1 nationwide in the production of 18 commodities, including blueberries, tart cherries, Niagara grapes, cucumber for pickles, and some varieties of flowering plants.







Map One: Michigan Estimates For MSFW Workers Only by County



NOTE: The grand total includes reforestation workers statewide = 625. Source: MI-MSFW Enumeration Profiles Study, June 2013.

Map Two: Michigan Estimates For MSFW Workers & Nonworkers by County



NOTE: The grand total includes reforestation workers and nonworkers statewide = 1,200.

Source: MI-MSFW Enumeration Profiles Study, June 2013.

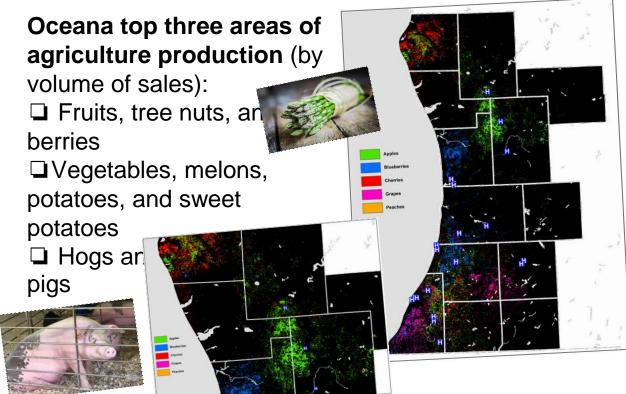





Census at a Glance:

- Population: 26,442
- Race:
 White non-hispanic 81.8%
 Black 1.1%
 American Indian 1.6%
 Hispanic/Latino 14.9%
 (state average: 4.8%)
- Percentage of Spanishspeakers: 11% (state average: 8.9%)

SNAPSHOT OCEANA COUNTY, MICHIGAN



Social Determinants of Health:



- ☐ Social inequality (race, ethnicity, language)
- Economic factors (income, employment, wealth)

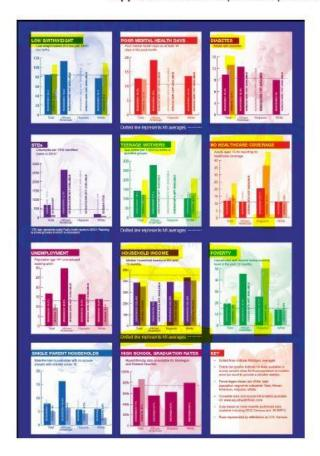
Social & Physical
Environment (housing, social
cohesion, transportation,
political influence, air/water
quality)



Differences in the 10 leading causes of death, NON-HISPANIC WHITES VS HISPANICS Hispanics Non-Hispanic Whites Cancer Heart Disease Heart Disease Unintentional Injuries Chronic Lower Respiratory Stroke Diseases Diabetes Unintentional Injuries Chronic Liver Stroke Disease & Cirrhosis Alzheimer's Disease Chronic Lower Respiratory Diseases Diabetes Alzheimer's Disease Influenza & Pneumonia Influenza & Pneumonia Suicide 10 Kidney Diseases* 10 Kidney Diseases* *Types of kidney diseases-Nephritis, Nephrotic Syndrome & Nephrosis SOURCES: Vital Statistics Cooperative Program, Mortality Data Files, 2013.

Individual health behaviors (smoking, alcohol, drug abuse)

Health Disparities by race and ethnicity




Community Health Needs Assessment

A Snapshot of the disparities in Muskegon, Oceana and Newaygo Counties

Pathways to Community Health

2016 Community Health Needs Assessment for Muskegon, Oceana and Newaygo Counties







SECTION II

The expanded 2013 Community Health Needs
Assessment (CHNA) included Muskegon, Oceana
and Newaygo Counties, which comprise the service
area of Mercy Health Muskegon. The health needs
and concerns identified by the CHNA process
included identifying ten key issues in Muskegon
County and the combined Oceana/Newaygo
Counties. Of all the issues identified in 2013, the
following were the leading health concerns ranked
by community stakeholder groups:

MUSKEGON COUNTY

- 1 Obesity
- 2 Diabetes
- 3 High blood pressure
- 4 Depression
- 5 Sexually transmitted diseases and teen pregnancy
- 6 Access to dental care
- 7 Need for preventive care
- 8 Nutrition education/access to healthy food
- 9 Need for health coverage
- 10 Smoking

OCEANA/NEWAYGO COUNTIES

- 1 Diabetes and preventive care
- Obesity, high blood pressure and need for community care coordination
- 3 Better patient-provider communication
- 4 Transportation
- 5 Cardiovascular disease
- 6 Lack of dental care
- 7 Teen pregnancy and lack of specialty care and testing
- 8 Lack of primary care physicians
- 9 Need for after-hours urgent care
- 10 Depression

Looking Back at the 2013 Community Health Needs Assessment:

Progress Review

Although health issues were not ranked in 2009, a few health issues repeated from the 2009 CHNA: lack of health insurance, lack of dental care, depression, diabetes, teen pregnancy, high blood pressure/cardio-vascular disease and obesity. On these issues, notable trends in all three counties from 2009 to 2015 are:

- Significant progress health coverage, obesity and cardiovascular disease (Oceana County)
- · Modest progress teen pregnancy
- No change diabetes
- Rates rose low birth weight babies, overweight and cardiovascular disease (Muskegon and Newaygo Counties).

CHNA Leading Health Conditions: Changes from 2013–2015

We have seen good improvements in health coverage in Muskegon County since 2013, but the rates of uninsured have climbed slightly in Newaygo and significantly in Oceana. Depression remains an area of concern, especially in Muskegon County where the reported rate increased significantly since 2013. Teen pregnancy declined in Muskegon and Oceana Counties, but increased in Newaygo County, which also saw an increase in reported cases of chlamydia. There have been some gains in the fight against obesity, especially in Oceana County, which may suggest that many may have dropped into the overweight data category, which has generally increased.

2013 CHNA Data

Leading Health Care Issues/Concerns (2016)

Leading Health Care Issues/Concerns: Oceana/Newaygo Counties

TOP FIVE

- Access to specialty care
- 2 Access to primary care
- 3 Cardiovascular disease
- 4 Hypertension
- 5 Diabetes

SECONDARY FIVE

- 6 Health coverage
- 7 Cancer
- 8 Access to urgent care
- 9 Access to medication
- 10 Patient/provider communication

Additional Concerns

Although not ranked in the top ten health issues for the health system in the community input process, a variety of attendant concerns uniformly surfaced throughout the tri-county area as well. It may be that as our community addresses and progresses with some highly ranked issues from the 2013 CHNA, other health concerns rise to the top ranks for 2016. Obesity, smoking, language services, access to healthy foods, dental care and teen pregnancy may be examples. As reflected in our low ranking in the University of Wisconsin 2015 County Health Rankings, this does not imply that these issues are no longer health concerns in our community.

Health Disparities & Access to Care

Appendix 4: Health Disparities Report Card Indicators for Oceana County

Indicators	Michigan Total	County Total	African American (2)	Hispanio ⁽²⁾	White ⁽²⁾	Source
Oceana						
Population	9,888,640	26,570	106	3,629	22,327	2010 Census
Health Indicators						
Premature Death: years of potential life lost before age 75 per 100,000 population (age adjusted)	7,273	8182	NA by race/ ethnicity	NA by race/ ethnicity	NA by race/ ethnicity	2012 UW County Health Rankings
Infant Mortality: ratio of Infant deaths per 1,00 live births in specified group	7.5	5.2	NA by race	NA by race	4.9	MDCH, 2009
Low Birthweight: ratio of low weight bables (5.5 lbs) per 1000 live births	84.4 (2010)	85.2 (2010)	N= too small	N= too small	81.8 (2009)	MDCH
Poor Mental Health Days: % poor mental health days on at least 14 days in the past month	10.70%	12.30%	NA by race/ ethnicity	NA by race/ ethnicity	NA by race/ ethnicity	MBRF8, 2010
Poor Physical Health Days: % reporting poor physical health on at least 14 days in the past month	108%	14.3%	NA by race/ ethnicity	NA by race/ ethnicity	NA by race/ ethnicity	MIBRFS, 2010
Diabetes: proportion of adults with diabetes	9.5%	12,70%	NA by race/ ethnicity	NA by race/ ethnicity	NA by race/ ethnicity	MIBRFS, 2016
8TD ^[45] ; # of reported cases of Chiamydia in 2010	NA.	55	N = too small	N = too small	45	MDCH, 2012
8TD 45 : rate p/100K identified cases of Chiamydia in 2010	457(0)	207	N = too small	N = too small	173.8	MDCH, 2812
Preventable Hospital Stays: rate for ambulatory-care conditions p/1000 Medicare enrollees	74	69	NA by race	NA by race	NA by race	2012 UW County Health Rankings
Teenage Mothers: Teen birth ratio per 1000 live births in specified groups	100.9	120.9	N= too small	N= too small	128.9	MDCH, 2010
Adults and Children Served at CMH: number of patients served at CMH	NA.	2300	85	91	2006	CMH, 2010
Social Determinates of Health						
No Health Care Coverage: Percent report no healthcare coverage among those aged 18-64	11.7%	14.4%	N= too small	36.3%	11.2%	ACS ⁽⁶⁾ , 2008- 2010
Unemployment: % of population age 16+ unemployment seeking work	13%	9.3%	N= too small	N= too small	9.7%	ACS, 2008- 2010
Household Income: Median Household Income in the past 12 months	\$46,861	\$39,043	N= too small	\$27,031	\$39,346	ACS, 2008- 2010
Poverty ^(f) : % of households whose income in the past 12 Months below poverty level	15.7%	19%	N= too small	50.5%	14.2%	ACS, 2008- 2010
Single Parent Households ^(P) : % of male/female householder with no spouse present and children under 18	6.5% (08-10)	5% (08-10)	6.6% (07-09)	4.3% (07-09)	3.4% (08-10)	ACS, 2008- 2010
Michigan High School Graduation Rate ^(R) . High School Graduate for all public schools in the state of Michigan	74%	85% ^(A)	57%	63%	80%	See footnote #8
Household Receipt of Food Stamps: with cash public assistance or food stamps/SNAP	550,975	1409	N= too small	N = too small	1,264	ACS, 2008- 2010

¹¹ Data Based on most recently published data available including 2010 Census (ACS, 3 year moving average) and BRFS (including MDCH Reports using 3 year moving averages) unless otherwise noted!

^[7] Muskegon and Ocean race represented by definitions on U.S. Census

^[7] Data not available by ethnicity. Hispanics are included as "other" classification

^[4] Michigan Disease Surveillance System, MDCH, Data retrieved 5/25/12

⁽h) STD reporting more consistent in public health sector. Data may not accurately represent disparity as private providers may not be reporting to MDCH

³⁶ ACS means American Community Survey

⁽⁷⁾ Percent of Population Segment

M Center for Educational Performance and Information, Fall '05 - Fall '11, Local rates not available by race/ethnicity

^{19 2012} UW County Health Rankings

Ranking and Prioritizing the findings



Oceana and Newaygo County Health System Rankings

Two ranking sessions were held in Oceana County that included health and human service providers serving the resident and migrant communities in Oceana and Newaygo Counties. The top five and secondary five issues selected for the health system to take the lead role on for Oceana and Newaygo Counties are as follows:

Health System Rankings: Oceana/Newaygo Counties

Access to specialty care Access to primary care Cardiovascular disease Hypertension Diabetes

SECONDARY FIVE

Health coverage Cancer

Access to urgent care

Access to medication

10 Patient/provider communication

Health Issue Rankings for Public Health and Community Sectors

Public Health Sector

The top five issues selected for public health to take

MUSKEGON COUNTY

- 1 Teen pregnancy
- 2 Overweight
- 3 Lack of mental health providers
- 4 Low birth weight babies
- 5 Women's reproductive health

OCEANA/NEWAYGO COUNTIES

- Obesity/overweight
- Teen pregnancy Health care coverage; STDs/chlamydia med
- Low birth weight babies Depression/anxiety

Community Sector

The top five issues selected for the community to take the lead role on are:

MUSKEGON COUNTY

- 1 Transportation
- 2 Depression and social isolation
- 3 Access to healthy food
- d Physical fitness
- 5 Senior isolation

OCEANA/NEWAYGO COUNTIES

- Obesity/overweight
- Binge drinking, youth and adults over 65 Depression/anxiety
- Teen pregnancy

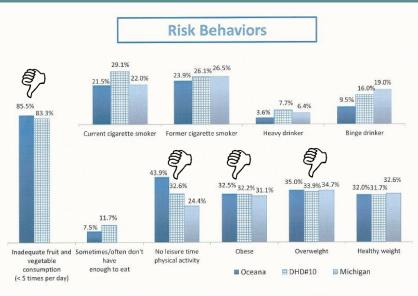
Appendix 2: Health Data

Indicator	Muskegon County	Oceans County	Newsygo County	Michigan	United States	Source
Diabetes		3 13				Michigan Department of Health and Homer Revises, 2018 [66] only
Incidence per 1,000	31.1	30.3	11.1	30	9.3	Centers for Disease Control and Prevention, 2012 & 2014
Cardiovascular Disease	1 2000		- 47.0			Centers for Disease Control and Prevention, 2018 (U.S. only)
Ever Told Angine or Coronery Heart Disease	4.70%	1.80%	4.20%	5.01%	11.30%	Michigan Bahastin Khu Fastin Kurvey, 2012
Arthms	8 2	3. 5		§	80 3	Centers for Disease Control and Prevention, 2018 (4.5, unit)
Current Authma Prevalence (18+)	16.70%	5.40%	17.00%	15.16%	7%	Bifoligen Behavior Not Pactor Survey, 2002
Teen Pregnancy	į					Mishigen Department of Health and Human Salvites, 2018 (Millerly)
Company of the second	Means	A 1988	8 - 400	V	0. 470	ILE Dejectment of Health and Human Services, 2008 (U.S. only)
Rate per 1,000 live births	59.4	57.8	70.1	38.2	26.5	Oriversity of Wassesh Generality Health Sanking, 2018
Low Birth Weight	8 1	-		2	20	
Low Birth Weight bebies (< 5.6lbs) per 100 live births	5.0	6,3	6.6	8.3		Undersity of Westerolo Community Health Sprining, 2019
Veccination	\$ = Cec	de record	-300000	 45-36m 	£0 2004	
Flu Veccination, Annual	77,40%	72.20%	72.20%	66,20%	NA.	Mikingen Returnor Nov Restor Turony, 2012
STD	1700	4		100	60 000	
Gonorrhee: New Cases Chiamydix: New Cases	202 1194	64	117	NA NA		Centers for Disease Control and Prevention, 2012
HIV/AIDS	100		***	n.n	no.	University of Wissands Community Health Santings, 2006 Mildigen Department of Health and Human Santines, 2016
Prevalence	160	NA.	NA.	15,600	1,200,000	Centers for Disease Control and Prevention, 2018 (L.S. cott)
Cancer		2 112	40	g - E-wreek	10 - com 10 - 50	The state of the s
Annual Deaths from All Cancers/100k of Population	109,9	160.6	200.2	NA	NA	National Vital Statistics System, 2011
Injury					3 2	
Deaths from unintentional injury/100k of population	46.7	52.7	40.6	NA	NA	Mallorar Wal Statistic System, 2011
Alcohol Use		2		Ť	32 - 2	
Binge Orinking in the past month (18+)	21.70%	21.60%	17%	17.70%		Michigan Bahawior Note Factor Survey, 2012
Excessive Drinking in the past month (18+)	23,00%	22.20%	19%	18.90%		Michigan Bahavior Mile Pactor Survey, 2012
Obesity	file or one of	33	- court	8	80 18	
Obese (BMI >30	35,50%	35%	35,30%	i-coment	80 8	University of Wisconsin Community Health Sankings, 2004
Overweight (BMI 26-29)	34.60%	23.70%	30%	34.35%	82 93	Infishigen Rehevior film Festor Survey, 2002
			Mental	Health	versage regions	

Diagnosis		% of Total Muskegon Responses	# Oceans Responses	% of Total Oceana Responses	# Newsygo Responses	% of Total Newsygo Responses	# Total Responses	% of Total Responses
Schlophrenie	46	2.05%	- 2	0.72%	9	8.82%	50	2.40%
Depression	590	31.18%	139	50.36%	33	32.35%	871	35.40%
Andety	365	37.17%	346	52,90%	9	7.84%	739	30.00%
50-Polar Disorder	213	9.50%	30	30,90%	16	15.68%	259	10.51%
ADHID	269	12,00%	57	20,65%	14	13,73%	340	13,80%
Autism	45	2.00%	10	3,62%		7.84%	63	2.56%
Intellectual and Developmental Disabilities	49	2.19%	7	2.54%	. 4	3,92%	60	2.40%
Substance Abuse	136	6.16%	16	5,80%	. 6	5.86%	160	6.49%
PTSD	104	3.75%	24	8.70%	12	11.76%	120	4.57%
Other Mental Health Disorder	66	2.94%	23	8,34%	66 94	3.92%	93	3.78%

Health Data (2016)

oceana Health Status



Source: District Health Department #10 Behavioral Risk Factor Survey, 2014-2015 (County and District results)



Oceana County

Community Health Needs Assessment Summary

Health Issues: Access to care Chronic diseases Health disparities Healthy lifestyles Maternal/child health Mental health Substance abuse Tobacco use

Top Three Health Issues Identified by Key Community Stakeholders

Access to Care Chronic Disease Healthy Lifestyle

Overweight and obese

No leisure time physical activity

Primary Care Physicians

<5 truits and vegetables/ day

67.5%

43.9%

adults 14.8%

Diabetes.

1.870:1

85.5%

What Matters to You? Community Member Survey Results

Top factors that define a healthy community?

- Access to health care, including primary care, specialty care, behavioral. health, or dental care
- Access to affordable, healthy food
- Good tobs and healthy economy

Top health problems in your Substance abuse (alcohol, filegal drugs, prescription drugs)

Older Adults:

- Overweight and obesity
 - Mental health issues

Problems family members have getting health

care services?

community?

- Adults: Health Insurance has
- high deductibles/co-pays Cannot afford visits to doctor, dentist, clinic. and/or hospital
 - Health Insurance Health Insurance
 - coverage is limited services
- Children: Health Insurance has
- high deductibles/co-
- coverage is limited Health Insurance does not cover dental
- Health Insurance has high deductibles/co-
- Health Insurance coverage is limited
- ER waiting time

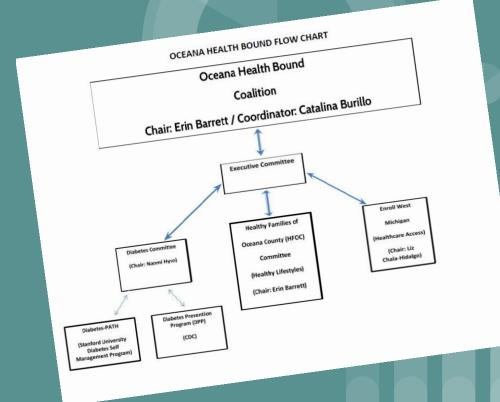
- Collaborate to unite resources for community 2. Develop and promote mind and body wellness
- 3. Enhance the wellbeing of families
- 4. Build opportunities to connect community to resources
- 5. Increase transportation options to community resources
- 6. Connect community to housing resources and advocate growth 7. Create employment opportunities for all abilities and increase
- workforce readiness 8. Create activity for healthy lifestyles

Community Conversation: Goals Identified by Key Stakeholders

Health Disparities Reduction Coalition formed







What we are doing?

Continuing to Identify Ways to Overcome Health Disparities

- 1. Impact a broad range of services by inviting new and diverse members to the coalition
- 2. As a result of implementing these initiatives, the overall program outcomes that will occur:
 - "Through the establishment and enhancement of partnerships to mobilize Spanish-speaking community chronic health issues and developing community education and training, the anticipated vision of health outcomes for those with chronic illness will emphasize keeping them healthy and dramatically improving their overall health."

Some Goals have been:

- Goal: to get 3 bilingual lay leaders trained
 goal achieved (we now have 4)
- Goal: to provide two six-week D-PATH courses for Spanish speaking populations in a year's time ☐ Achieved (provided 3)

Helping our community access services

- 1. Mobile screenings for health issues such as high blood pressure, diabetes, etc.
- Goal: hold a health fair for MSFW's at annual Farmworker Appreciation Night (FAN) event
 □ Achieved (on 8/22/18)

Rx for Health



Talleres de Acción personal contra la diabetes y para mejorar la salud (PATH)

Nombre del paciente:

Para ayudarle a controlar mejor su diabetes, nuestra oficina le recomienda asistir a un taller de PATH sobre diabetes SIN COSTO PARA USTED.

Los talleres de PATH pueden avudarle a sentirse meior, a tomar el control de su salud y a hacer las cosas que quiere hacer. Los talleres incluyen seis sesiones diferentes. Cada sesión cubre un tema nuevo. Usted aprenderá las técnicas que le ayudarán a:

- Fomentar hábitos alimenticios saludables v control de la medicación
- · · Controlar los niveles de glucosa en la sangre, el colesterol y la presión arterial
- Aprender ejercicios físicos para mantener fuerza y resistencia
- Comunicarse meior con su médico
- · · Encontrar apoyo continuo y recursos de la comunidad

Health care provider	r signature/Firma del proveedor de atención	n médica
¿Listo para comenzar a	controlar su diabetes?	. 1
Fecha:	Hora:	Z
Instructor:		
Lugar		/

Para encontrar talleres cerca de usted, vaya a: MiHealthyPrograms.org o llame al 517-335-1236.



Acerca de la diabetes

Se estima que 29.1 millones o 9.3% de estadounidenses tenían diabetes en 2012.

Un 25.9% de estadounidenses de 65 años o mayores tienen diabetes. Muchos de ellos no han sido diagnosticados y no están al tanto de su

Typos de diabetes y prediabetes

Prediabetes: Niveles de azúcar por encima de lo normal, pero no califican para diabetes 2.

Tipo 1: El cuerpo no produce suficiente insulina.

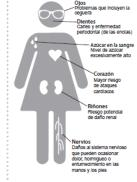
Tipo 2: El cuerpo no utiliza la insulina adecuadamente.

Porcentaje de estadounidenses por raza/ etnia diagnosticados con diabetes

Indios americanos/Indigenas de Alaska 13.2% Afroamericanos

12.8% 9.0% Asiático americanos 7.6% Caucásions

Efectos de la diabetes



Cómo controlar la diabetes y prevenir complicaciones



medicamento











Mantenga Revise sus dientes sanos

Lake Superior

Quality Innovation

Este material fue preparado por la Red de Calidad e Innovación del Lapo Superior (Lake Superior Guality Innovation Network), en virtud de un contrato con los Cen-tros de Servicios de Medicare y Medicaid (Centers for Medicare & Medicaid Services - CMS), una agencia del Departamento de Salud y Servicios de EE.UU. Los materiales no reflejan necessriamente la política de CMS, 1150W-MI-82-15-07



Quality Improvement Organizations

v con un peso

niveles

de alucosa en

la sangre

Free or low cost workshops for you and your family

MSU Extension has many educational programs to help you stay healthy.

Learn more about:

Rx for Health

- Eating healthy & being active
- Raising kids
- Managing money
- Living well with diabetes
- Preventing diabetes

MSU is an affermative-action, equal-opportunity employer. Michigan lizate University Extension programs and materials are open MNU is an adversance-oction, equal-opportunity employer. Michigan gazie tomoraty Extension programs and microsits are open to fill without regard to rare, color, national origin, gender, gender identity, religion, ege, begin, weight, disability, polytical beliefs, sexual orientation, marital status, family status or veteran status.



"What fits your busy schedule better, exercising one hour a day or being dead 24 hours a day?"

Dealing with stress and anger

Preventing foodborne illness

Cooking for health

Healthy relationships

Healthy aging

information contact:

MICHIGAN STATE Extension

Naomi Hyso, MSUE WSCC Rec Center 3000 N. Stiles Rd Scottville, MI 49454 hysonaom@anr.msu.edu 231-845-3361 Disease Prevention Management and Extension Health Research Fducator

Muskegon, Oceana, Mason, Manistee, Grand Traverse, Benzie Antrim, Kalkaska, Leelanau, Lake, Newaygo

msue.msu.edu

MI PATH



PATH (Personal Action Towards Health)

Participants in PATH workshops may have one or more chronic health condition

Programs include: PATH, Diabetes PATH, and Chronic Pain PATH





MI PATH

- Six week series, 2.5 hrs. per session
- Facilitated by two trained & certified leaders
- Small group community setting
- Participants are given "tools" to help manage their own health
- Group discussion, problem-solving and brainstorming activities
- Weekly Action Plans





Diabetes PATH- Session Overview

Session1

- Introduction
- What is diabetes?
- Monitoring
- Healthy Eating

Session 2

- Problem-Solving
- Menu Planning
- Dealing with Stress

Session 3

- Feedback
- Preventing Hypoglycemia
- Making decisions
- Physical Activity and Exercise



Diabetes PATH- Session Overview

Session 4

- Dealing with Difficult Emotions
- Food Choices & Menu Planning

Session 5

- Dealing with Depression
- Positive Thinking
- Relaxation Body Scan
- Communication Skills
- Endurance Activity

Session 6

- Strategies for Sick Days
- Foot Care
- Medication Usage
- Working with Your Health Care Professional
- Planning for the Future



Participants Booklet & Relaxation CD



"An indispensable guide for people of all ages who are living with a chronic physical or mental health condition." —National Council on Aging

Living a Healthy Life with Chronic Conditions


Self-Management of Heart Disease, Arthritis, Disbetes, Depression, Asthma, Bronchitis, Emphysema and Other Physical and Mental Health Conditions

Kate Lorig, DrPH * Halsted Holman, MD David Sobel, MD, MPH * Diana Laurent, MPH Virginia González, MPH * Marian Minor, PT, PhD



"Yes, hello, I'd like a refund on my body. It's kinda defective and really expensive."

- anyone with a chronic illness





CUARTA EDICIÓN ¡MÁS DE 700.000 EJEMPLARES VENDIDOS

"Una guía indispensable para personas de cualquier edad que vivan con condiciones crónicas de salud, físicas o mentales."

—Conseio Nacional sobre Personas de Edad Avanzada

Tomando Control de su Salud

Una guía para el manejo de las enfermedades del corazón, diabetes, asma, bronquitis, enfisema y otros problemas crónicos

Virginia González, MPH * Maria Hernández-Marin Kate Lorig, DrPH * Halsted Holman, MD David Sobel, MD, MPH * Diana Laurent, MPH Marian Minor, RPT, PhD

Diabetes PATH in Spanish





Toma control de su salud! Crearon este taller interactivo en la universidad de Stanford para ayudar a la gente que padece diabetes o que cuida a alguien que padece diabetes. Hará que su vida se mejore enormemente.



En este taller GRATIS, se aprenderá técnicas como:

- Comunicarse con los profesionales de salud y participar más activamente en su
- >Controlar los síntomas de su condición de salud
- >Comer de una manera sana
- >Crear un plan de acción como una herramienta clave del manejo personal
- >Comunicarse mejor
- Relajarse para manejar el estrés

Precio: GRATIS!

- Ubicación: en el Hospital de Mercy (Shelby) ubicado en 72 S State St, Shelby, MI 49465
- Fecha: cada martes entre el 25 de septiembre y el 30 de
- Hora: 6:00-8:30 pm
- Se proporcionará una pequeña comida saludable.
- Para más información o para registrarse, favor de comunicarse con Catalina Burillo al 231-672-3365.





Partners / Supporters:



HEALTH PROJECT

A COMMUNITY BENEFIT MINISTRY OF S MERCY HEALTH



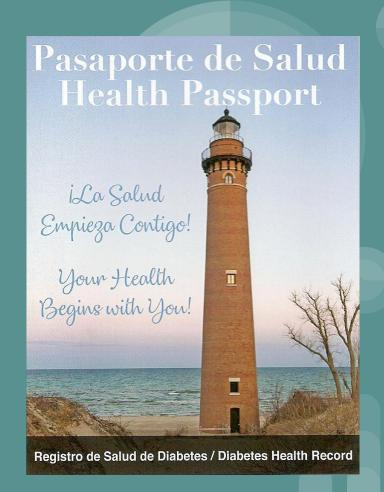








Achieving our Goal:



Statistics cont'd from: Spanish D-PATH courses:

	Course 1	Course 2	Course 3
Ever been told had any chronic conditions by a health professional?	93% yes 6% no	90% yes 10% no	100% yes
Household size (mean)	2.77	3.2	5
Highest level of education completed	83% less than hs 8%+ graduated hs 8%+ some post- secondary	50% less than hs 20% some hs 20% graduated hs 10% some post- secondary	29% less than hs 14% some hs 29% graduated hs 14% graduated post- secondary 14% no answer

Statistics cont'd from: Spanish D-PATH courses:

	Course 1	Course 2	Course 3
Monthly household income	21% less than \$1000 29% \$1000-\$1249 14% \$1250-\$1599 7% \$1600-\$1999 29% more than \$3000	20% less than \$1000 20% \$1000-\$1249 20% \$1600-\$1999 10% more than \$3000 30% no answer	14% less than \$1000 28.5% \$1000-\$1249 28.5% \$2000-\$2999 29% no answer
Has medical insurance	85% yes 15% uninsured	80% yes 20% uninsured	57% yes 29% uninsured 14% no answer
Type of insurance	Of those insured: 36% Medicare 18% ACA 18% Private Insurance 27% Public Aide	Of those insured: 10% Medicare 60% Private Insurance 20% Public Aide 10% not specified	Of those insured: 43% Medicare 43% Private Insurance 14% Public Aide


Pre & Post-Survey Results:

	Pre	Post
1) How does exercise help your blood sugar?	89% ▲ 11% ▼	89% ▲ 11% ▼
2) Which one is the best way to take care of your feet?	89% ▲ 11% ▼	94% ▲ 6% ▼
3) What is a retinal exam?	89% ▲ 11% ▼	89% ▲ 11% ▼
4) Carbohydrates (starches & sweets) break down in your body to what?	78% ▲ 22% ▼	72% ▲ 28% ▼
5) How often in the last week have you felt overwhelmed by living with diabetes?		33% <u>↑</u> 56% (m) 11% ▼
6) Do you know of healthy ways to handle the stress related to your diabetes?		33% 4 67% (m)
7) When you need it, do you feel you can ask for support on how to live with and take care of your diabetes?		33% 🛦 67% (m)

Pre & Post-Survey Results cont'd:

8) Do you feel you can ask your doctor questions about your treatment plan?	22% A 78% (m)
9) Do you feel you can make a plan with goals that will help control your diabetes?	89% (m) 11% ▼
10) In the last week, how many days did you eat three or more servings of vegetables low in carbohydrates, such as tomatoes, lettuce, and carrots?	44.4% ▲ 44.4% (m) 11% ▼
11) In the last week, how many days did you exercise for at least 30 minutes?	44.4% ▲ 33.3% (m) 22.2% ▼
12) In the last week, how many days did you test your blood sugar?	22% A 78% (m)
13) In the last week, how many days did you take your diabetes medication as ordered by your doctor?	11% ▲ 89% (m)
14) In the last week, how many days did you check your feet?	44.4%

2018 FAN Event Results



16th Annual

Farmworker Appreciation Night Event Where: Oceana County Fair - Free Grandstand. Have

enga con toda su familia e

CELEBRAR

16° Noche Anual de Agradecimiento a los Trabajadores Agrícolas ¿Donde?: Feria del Condado de Oceana en Hart Salon Principal

Cuándo?: Miércoles, 22 de Agosto, 2018

Horario: 6:00pm a 9:00pm

Venga con toda su tamilia y distrute de las actividadesi * Nuevo Evento este Año: Feria de Salud * • Feria de Recursos • Musica • Premios •

- Juegos, Actividades y Concursos para Niãos «Rifas »

West Michigan Migrant Resource Council y Oceana County Fair Board

of people screened: 39

of Blood Pressure checks: 38

of A1C tests run: 30

people who received A1C Tests: 23

Total number of A1C test results

given: 14

of Pulmonary Function tests: 22

Events ~ Eventos

6 p.m. **New this year: Health Resource Fair for diabetics & pre-diabetics "Nuevo este año: Feria de Salud para diabeticos y pre-diabeticos **Community Resource Fair / Feria de Recursos mandatory participation in order to receive Ruffle Tickets for the Big Door Prizesi Participación Requerida para recibir Boletos para los Grandes Premios)

/ - 9 p.m. Family Games & Contests by / Concursos y Juegos por La Guera's Party Time (including Music, Photographs with "Coco" Characters, Prizes / incluye Fotos con Personajes de "Coco", Música y Premios) 9 p.m. Big Door Prizes Giveaway / Entrega de los Grandes Premios

Event Sponsors ~ Patrocinadores del Evento

Arbre Farms Kistlercrest Farms Shelby State Bank

Peterson Farms Inc. La Guera's Party Time Oceana County Fair Board Ludington Lock & Key Thai Mango Restaurant

Donations ~ Donaciones (Door & Contest Prizes)

AMC Theatres—Ludington EnerG Fitness Familia Berumen Home Depot-Ludington Servicios de Esperanza reenridge Realty Taquería El Paisano elamon Migrant Headstart The Pizza Factory—Shelby Read Early, Read Often House of Flavors McDonald's-Hart Northern Staffing

DHD #10-Hart La Fiesta-Har La Probadita Mercy Health DHD #10 / WIC

Join us for a Traditional Celebration with family members of Disney PIXAR's "Coco"



16th/16° Annual Farmworker Appreciation Night/ Noche de Agradecimiento para los Trabajadores Agrícolas

> Date/Fecha: 08/22/18 Time/Horario: 6:00—9:00 p.m.

Presented by / Presentado por:

Oceana Co. Fair Board West Michigan Migrant Resource Council



2018

Farmworker Appreciation Night OCAN MWWC. New Era oot Mgmt WMCMH



Collaboration: Working Together Meet some of our Community Partners





Volunteers included staff from: *Mercy Health: Mary Welsh, Quality Mgmt Mgr, Karen MacWilliams, RN & Hybrid Care Mgr, Emma Johnston, Community Health Worker and Cynthia Powers, Program Mgr; *OCCOA: Vicki Platt, RN; *Lions Int'l - District 11E1: Bill Bradfield



2018 Diabetic Health Fair cont'd - Foot Care Partners (Cuidado de los Pies)



2018 Diabetic Health Fair cont'd - Mental Health Partners (Salud Mental)





2018 Diabetic Health Fair cont'd - Physical Fitness Partners (Actividad Física)



2018 Diabetic Health Fair cont'd - Oral Health Partners (Salud Oral)

Northwest Michigan Health Services Inc. (FQHC)





2018 Diabetic Health Fair cont'd - Health Dept Partners (Dpto. de Salud)



Educator)

2018 Diabetic Health Fair cont'd - Other Partners

Health Project - Mercy Health

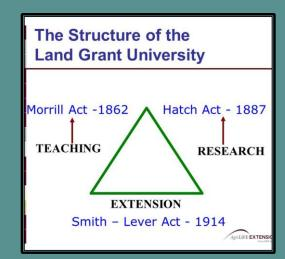







Extension's Role

- Cooperative Extension System
- Provides outreach education to citizens
- Functions as a partner of the Land Grant System











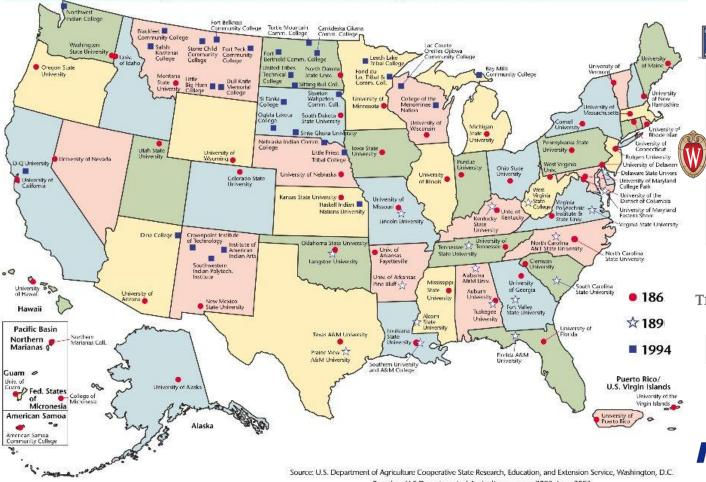




The California State University



Figure 1: U.S. Land-Grant Colleges and Universities



Based on U.S.Department of Agriculture map: m2783, June 2003









What is MSU Extension?



A statewide educational network that applies research and knowledge of a land grant institution(MSU) to individuals and communities.

What we do

MSU Extension staff throughout the state deliver high-quality, affordable education through focused and specialized programs serving the needs of children, youth, families, communities, and businesses across Michigan.

Our Mission

Help people improve their lives through an educational process that applies knowledge to critical issues, needs and opportunities.



MSUE Disease Prevention & Management (DPM) Work Team



The mission of the DPM work team is to reduce the risk and incidence of chronic diseases including diabetes, across Michigan.


OUR IMPACT

- Increased consumption and knowledge of healthier foods.
- Increased physical activity.
- Improved self-rated health scores.
- Increased ability to manage chronic health conditions.



Other MSUE DPM Programs in Spanish













QUESTIONS



Contact Us:

Naomi Hyso

Michigan State University Extension Educator Disease Prevention and Management Extension Health Research

Office: 231-845-3362 hysonaom@msu.edu

Catalina Burillo

Community Health Improvement Coordinator Mercy Health - Health Project A Member of Trinity Health

Office: 231.672.3365 catalina.burillo@mercyhealth.com

MSU is an affirmative-action. equal-opportunity employer. Michigan State University Extension programs and materials are open to all without regard to race, color, national origin, gender, gender identity, religion, age, height, weight, disability, political beliefs, sexual orientation, marital status, family status or veteran status.



Sources

USDA https://nifa.usda.gov/cooperative-extension-history

SMRC https://www.selfmanagementresource.com

MSUE https://www.canr.msu.edu/outreach/

Snapshot of Oceana County agbioresearch.msu.edu http://msue.anr.msu.edu/uploads/annualreports/ABR-MSUE County Portrait Oceana.pdf

Bull Publishing https://www.bullpub.com/

CHNA 2016 http://www.dhd10.org/wp-content/uploads/2017/05/DHD10_CHNA_2017.pdf

County Health Rankings and Roadmaps

http://www.countyhealthrankings.org/app/michigan/2018/rankings/oceana/county/outcomes/overall/snapshot

CDC, Hispanic Health https://www.cdc.gov/vitalsigns/hispanic-health/index.html

ADA http://www.diabetes.org/

Sources Continued

Lorig, Kate DrPHD, 2012. Living a Healthy Life with Chronic Conditions(4th ed.)

Living Healthy in Michigan. *Personal Action Towards Health*: http://www.mihealthyprograms.org/programs-path.aspx

MI-MSFW Enumeration Profiles Study, June 2013.

https://www.michigan.gov/documents/dhs/FarmworkerReport_430130_7.pdf

Mark A. Deka, Texas State University, Department of Geography. Utilizing Big Data to Improve Healthcare Services: A Geographic Exploratory Analysis on Chronic Diseases. NCFH Midwest Stream Forum, Grand Rapids, MI, Nov, 2017.

MSFW Fact Sheet.

https://www.michigan.gov/documents/dhs/MSFW_Fact_Sheet_496512_7.pdf

Pure Agribusiness.MEDC.https://www.michiganbusiness.org